# Ecophon Saga™ A

Ecophon Saga™ A has an exposed grid system with easily demountable tiles. Glass wool is for a system with optimised sound absorption. Used in interior design of public and residential buildings, for a natural and warm look.



#### **SYSTEM RANGE**



Size, mm	600x600	1200x600
T24	•	•
Thickness (THK)	25	25
Inst. Diagr.	M573, M579	M573, M579

© Saint-Gobain Ecophon AB Ecophon Saga™ A, 2024-07-01







Saga A System



Saga A Section

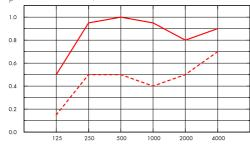
#### Acoustic



## **Sound Absorption:**

Test results according to EN ISO 354. Classification according to EN ISO 11654, and the single value ratings for Noise Reduction Coefficient, NRC and Sound Absorption Average, SAA according to ASTM C 423.





Frequency Hz

- --- Saga A, 200 mm o.d.s.
- Saga A + Saga Acoustic, 200 mm o.d.s. o.d.s = overall depth of system

	THK	o.d.s. mm		$lpha_{\sf p}$ , Practical sound absorption coefficient				$\alpha_{\scriptscriptstyle \mathcal{W}}$	Sound absorption class	
	mm	O.u.s. IIIII	125 Hz	250 Hz	500 Hz	1000 Hz	2000 Hz	4000 Hz		Sound absorption class
-	25	200	0.15	0.50	0.50	0.40	0.50	0.70	0.50	D
+ Saga Acoustic	65	200	0.50	0.95	1.00	0.95	0.80	0.90	0.90	А

	THK mm	o.d.s. mm	NRC	SAA
-	25	200	0.50	0.48
+ Saga Acoustic	65	200	0.95	0.92

# **Indoor Air Quality**







# **Carbon footprint**

	kg CO2 equiv/m²
Saga (white cement)	6,41
Saga (grey cement)	4,80

Life-cycle stages A1 to C4 from EPD, in conformity with ISO 14025 / EN 15804

## Circularity



Products are made with FSC certified wood.

© Saint-Gobain Ecophon AB Ecophon Saga™ A, 2024-07-01



# Fire safety

Country	Fire standard	Class
Europe	EN 13501-1	B-s 1 , d0



# **Humidity Resistance**

Class C, relative humidity 95% and 30°C, according to EN 13964:2014



#### **Thermal Properties**

Thermal conductivity  $\lambda$  = 0,1 W/m·K according to EN 12664.



#### System weight

The weight of the system (including suspension grid) should be approximately 16 kg/m² (18,5 kg/m² with additional Saga Acoustic acoustic absorber).



## **Mechanical properties**

See table regarding the min- and max- load bearing capacities and functional demands. Additional live load has to be fixed to the soffit.



## Visual appearance

Super fine fibres 1.0 mm. Light reflectance and nearest NCS colour sample for all the different colours: See Ecophon Colours and surfaces.



#### Accessibility

The tiles are demountable.



#### **Impact Resistance**

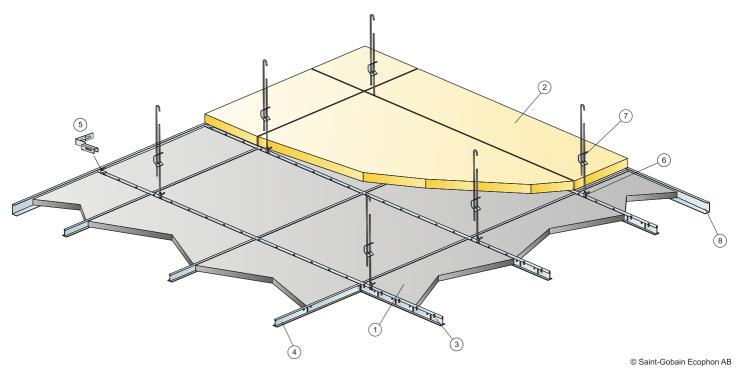
Thickness	M-sketch	Classification	Tested and classified according to EN 13964 annex D.
25	M579	2A	



# CE

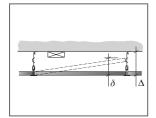
Ecophon Saga products are CE-marked according to the European harmonized standard EN 13964:2014 (suspended ceilings). CE marked construction products are covered by a Declaration of Performance (DOP) which enables customers and users to easily compare performance of products available on the European market.

© Saint-Gobain Ecophon AB Ecophon Saga<sup>TM</sup> A, 2024-07-01



QUANTITY SPECIFICATION (EXCL. WASTAGE)

	Size, mm	
	600×600	1200×600
1 Saga A	2,8/m²	1,4/m²
2 Saga Acoustic (if required)	as required	as required
3 Connect T24 Main runner HD , installed at 600 mm centres (max. distance from wall 600 mm).	1,7m/m²	1,7m/m²
4 Connect T24 Cross tee, L=600 mm	1,7m/m²	0,9m/m²
5 Connect Wall Bracket, fixed at Main runner	2/suspended rov	w of Main runner
5 Connect Hanger Clip	1,4/m²	1,4/m²
7 Connect Adjustable hanger, installed at 1200 mm centres	1,4/m²	1,4/m²
8 Connect Channel trim, fixed at 300 mm centres.	as required	as required
$\Delta$ Min. overall depth of system, with adjustable hanger: 100 mm	-	-
$\delta$ Min. demounting depth: 170 mm	-	-

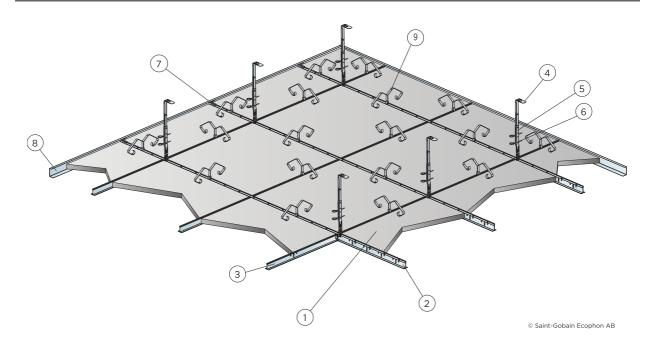


See Quantity specification

Size, mm	Max live load (N)	Min load bearing capacity [N]
600x600x25	0	160
1200x600x25	0	160

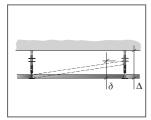
Live load/load bearing capacity

© Saint-Gobain Ecophon AB Ecophon Saga™ A, 2024-07-01

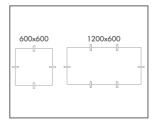


## QUANTITY SPECIFICATION (EXCL. WASTAGE)

	Size, mm	Size, mm	
	600×600	1200×600	
Saga A	2,8/m²	1,4/m²	
Connect T24 Main runner HD , installed at 600 mm centres [max. distance from wall 600 mm].	1,7m/m²	1,7m/m²	
Connect T24 Cross tee, L=600 mm	1,7m/m²	0,9m/m²	
Connect Nonius hanger upper, installed at 1200 mm centres	1,4/m²	1,4/m²	
Connect Nonius Hanger Lower, installed with spacing 1200 mm	1,4/m²	1,4/m²	
Connect Split pin (2/hanger)	1,4/m²	1,4/m²	
Connect Wall Bracket, fixed at Main runner	2/suspended ro	w of Main runner	
Connect Channel trim, fixed at 300 mm centres.	as required	as required	
P Euroclip	5,6/m²	4,2/m²	
$\Delta$ Min. overall depth of system: $\Delta$ 230 mm	-	-	
$\delta$ Min. demounting depth: 170 mm	-	-	



See Quantity specification



Arrangement of clips

Size, mm	Max live load (N)	Min load bearing capacity (N)
600x600x25	40	160
1200x600x25	40	160

Live load/load bearing capacity